

Inline & 90° Live Swivels

Heavy Duty Ball Bearing, Rebuildable Design



www.SuperSwivels.com

Email: sales@superswivels.com

763-784-5531

ax: 763-784-7423



Super Swivels® was established in 1986. Our goal is to manufacture heavy-duty, leak free, live swivels at a competitive price.

We maintain a large inventory, which allows us to provide exceptional service. Our heat treating process allows us to offer higher working pressure ratings. Super Swivels are available in several different materials, plating options and a wide variety of seal options.

Super Swivels are used in a wide variety of applications, i.e. hose reels, paint equipment, hydraulic log loaders, automatic car washes, wrecker trucks, horizontal directional drilling,

machine tool indexers,
hydraulic wheel motors,
hot tar applicators, robotics,
power line equipment,
railroad equipment, and
mining equipment, to mention a few.



Visit our web site for the latest version of this catalog, our Carbon Steel, or Stainless Steel Super Swivels® catalogs.





Super Swivels[®] offers numerous configuration, size, seal, and material options including custom design and manufacture. Our catalogs illustrate the most common choices, many of which are in stock and ready to ship. Please contact us if you don't see what you want and we will work with you to fulfill those needs.

Order options include: In-line or 90°, single or dual plane, stem thread type and size, body thread type and size, material and plating and seal type.

Features For The Car Wash Industry

Super Swivels offers a large variety of sizes and configurations to fulfill industry applications. Our superior alloy steel construction and stainless steel ball bearings resist heavy side loads and provide a long life of service. Quality patented design coupled with meticulous construction, combined with rebuilding kits assure the best value and longest life in tough use.

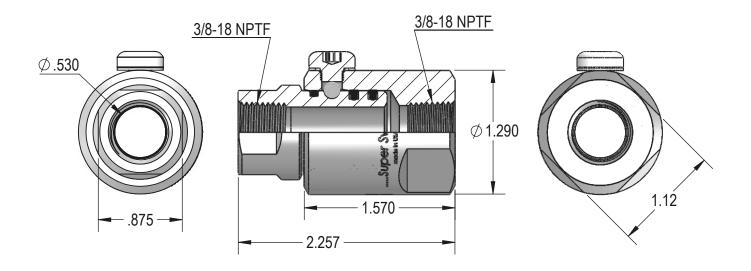




Inline Swivels

SS 8 FP 38 X FP 38-NI-U

ITEM #13007





MAX. 5 R.P.M. MAX. 3,000 P.S.I. Rebuilding Kit
ITEM #20170

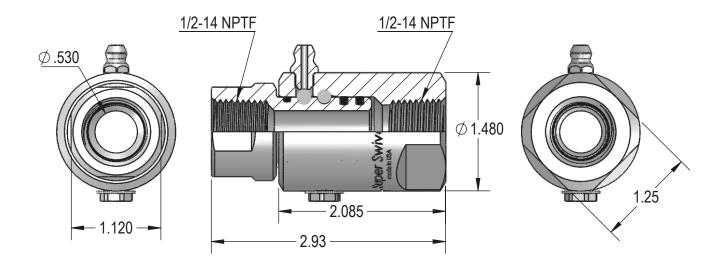
Switch Your Swivel!® 763-784-5531



SS 8 DB FP 50 X FP 50-NI-U

Inline Swivels

ITEM #14090





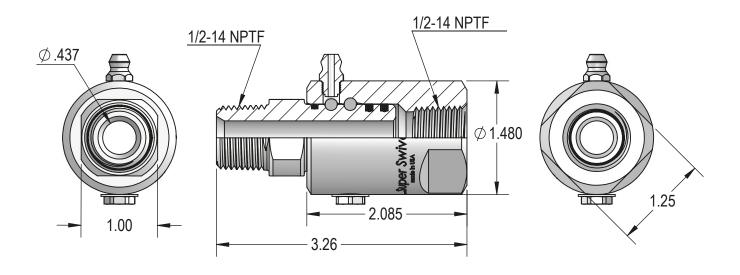
MAX. 5 R.P.M. MAX. 3,000 P.S.I. Rebuilding Kit
ITEM #20170



Inline Swivels

SS 8 DB MP 50 X FP 50-NI-U

ITEM #14050





MAX. 5 R.P.M. MAX. 3,000 P.S.I. Rebuilding Kit
ITEM #20170

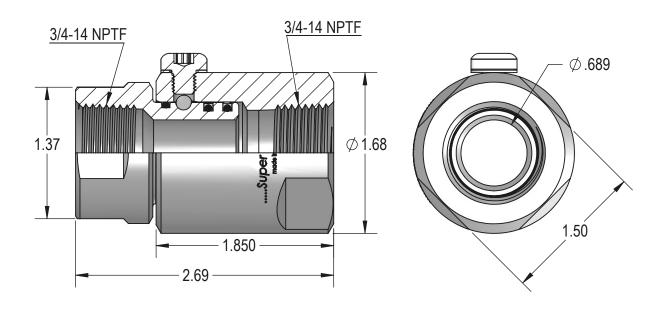
Switch Your Swivel!® 763-784-5531



SS 12 FP 75 X FP 75-NI-86-U

Inline Swivels

ITEM #15010





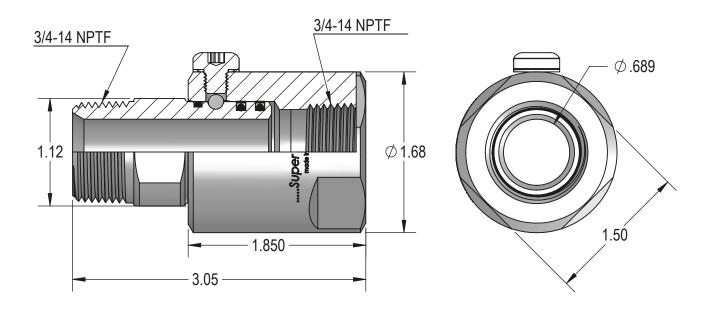
MAX. 5 R.P.M. MAX. 3,000 P.S.I. Rebuilding Kit



Inline Swivels

SS 12 MP 75 X FP 75-NI-86-U

ITEM #15009





MAX. 5 R.P.M.

MAX. 3,000 P.S.I. Rebuilding Kit

Switch Your Swivel!® 763-784-5531

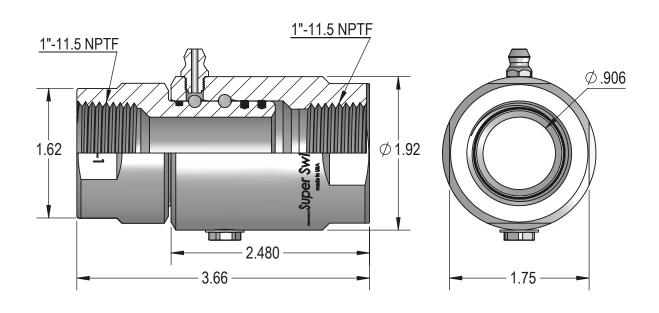
6



SS 16 DB FP 100 X FP 100-NI-86-U

Inline Swivels

ITEM #16050





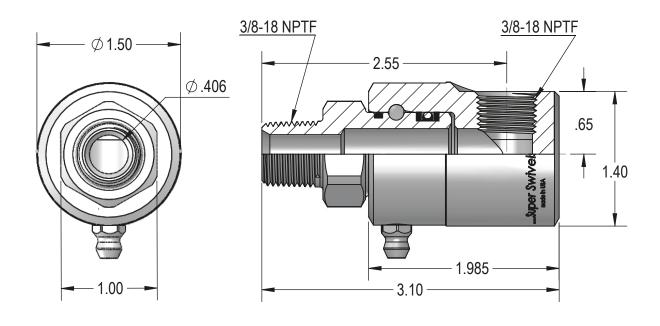
MAX. 5 R.P.M. MAX. 3,000 P.S.I. Rebuilding Kit



90° Swivels

9 SS 8 MP 38 X FP 38-NI-AL

ITEM #5114





MAX. 5 R.P.M. MAX. 5,000 P.S.I. Rebuilding Kit

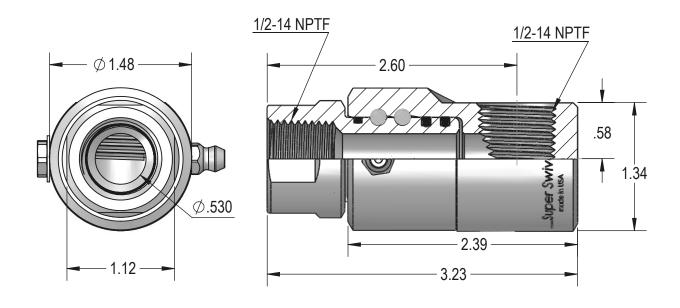
Switch Your Swivel!® 763-784-5531



9 SS 8 DB FP 50 X FP 50-NI-U

90° Swivels

ITEM #23196





MAX. 5 R.P.M.

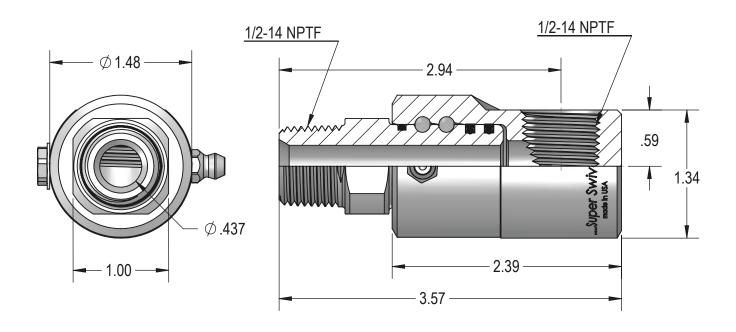
MAX. 3,000 P.S.I. Rebuilding Kit



90° Swivels

9 SS 8 DB MP 50 X FP 50-NI-U

ITEM #23048





MAX. 5 R.P.M. MAX. 3,000 P.S.I. Rebuilding Kit

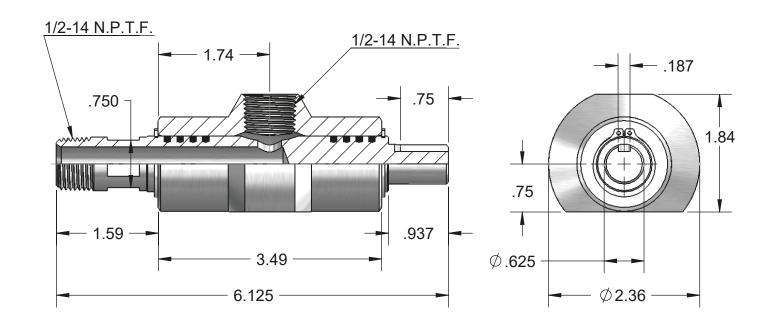
Switch Your Swivel!® 763-784-5531



9 SS 8 PB MP 50 X FP 50-ML-U

90° Swivels

ITEM #23152





MAX. 70 R.P.M.

MAX. 1,500 P.S.I.

Rebuilding Kit

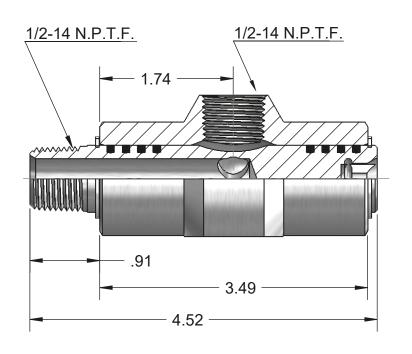
ITEM #20171

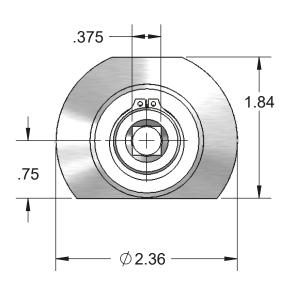


90° Swivels

9 SS 8 PB MP 50 X FP 50-NI-003

ITEM #23113







MAX. 70 R.P.M.

12

MAX. 1,500 P.S.I. Rebuilding Kit

Switch Your Swivel!® 763-784-5531

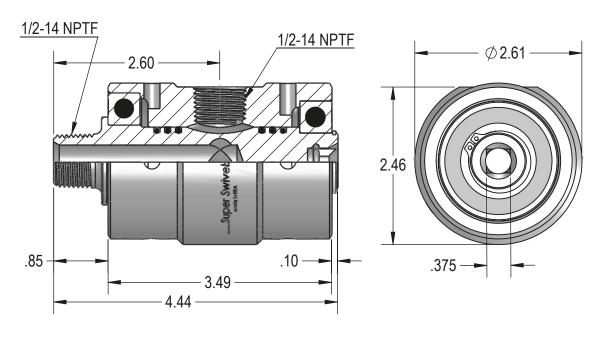
7**03-764-3331** CW2402



9 SS 12 PB MP 50 X FP 50-NI

90° Swivels

ITEM #24074





Rebuilding Kit (without bearings)

ITEM #20198

Rebuilding Kit (with bearings)

ITEM #20197

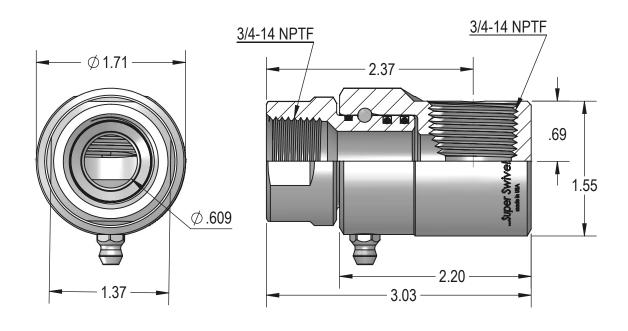
100 R.P.M. 2,000 P.S.I.



90° Swivels

9 SS 12 FP 75 X FP 75-NI-86-U

ITEM #24059





MAX. 5 R.P.M.

14

MAX. 3,000 P.S.I. Rebuilding Kit

Switch Your Swivel!® 763-784-5531

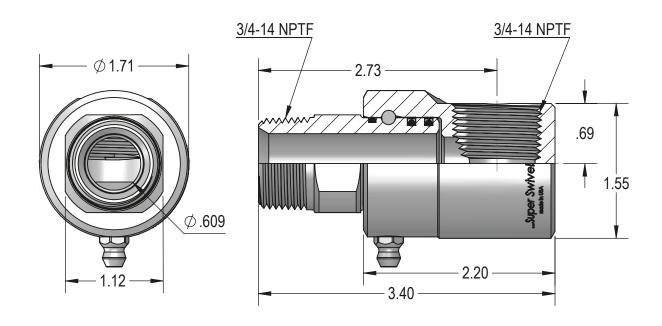
7**03-764-3331** CW2402



9 SS 12 MP 75 X FP 75-NI-86-U

90° Swivels

ITEM #24022





MAX. 5 R.P.M.

MAX. 3,000 P.S.I.

Rebuilding Kit

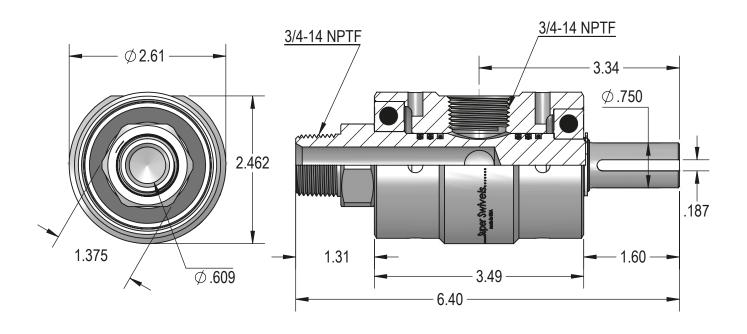
ITEM #20183



90° Swivels

9 SS 12 PB MP 75 X FP 75-NI-004

ITEM #24089





Rebuilding Kit (without bearings)

ITEM #20198

Rebuilding Kit (with bearings)
ITEM #20197

MAX. MAX. 100 R.P.M. 2,000 P.S.I.

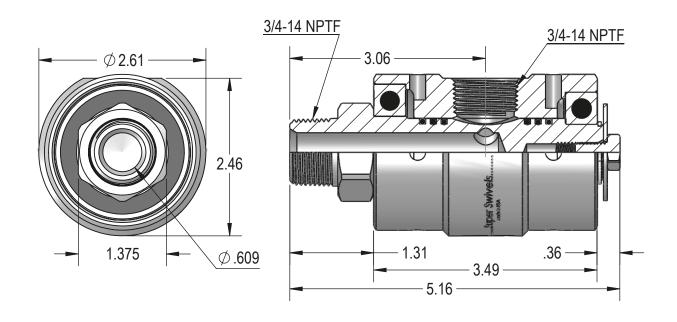
Switch Your Swivell® 763-784-5531



9 SS 12 PB MP 75 X FP 75-NI-003

90° Swivels

ITEM #24073





Rebuilding Kit (without bearings)

ITEM #20198

Rebuilding Kit (with bearings)
ITEM #20197

MAX. MAX. 100 R.P.M. 2,000 P.S.I.



CALIFORNIA PROPOSITION 65 COMPLIANCE STATEMENT

CA Proposition 65 requires manufacturers and distributors to provide clear product warnings about exposures to chemicals that can cause cancer and/or reproductive harm. By requiring that this information be provided, Proposition 65 enables Californians to make informed decisions about their exposures to these chemicals.

Super Swivels supplies a Prop 65 warning here: www.superswivels.com/notices

Because every installation is different, responsibility for determining if a swivel is Proposition 65 compliant lies with the installer of the swivel.

For more information on CA Prop 65, please visit: www.p65warnings.ca.gov/.

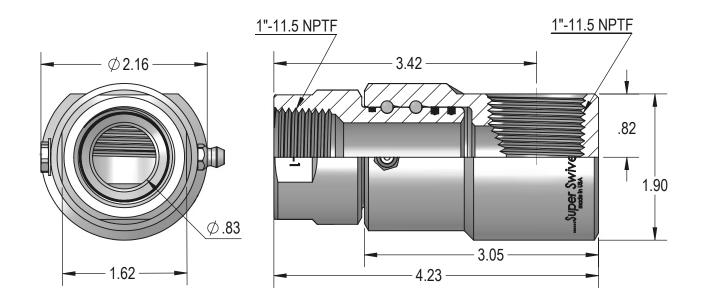




9 SS 16 DB FP 100 X FP 100-NI-86-U

90° Swivels

ITEM #25061





MAX. 5 R.P.M. MAX. 3,000 P.S.I. Rebuilding Kit

ITEM #20251



Seal Rebuilding Kit Tools

Seal rebuild kits are a big cost savings value over replacing functional swivels that have worn seals. Each product page lists corresponding rebuilding kits for that swivel.

To simplify replacement of worn seals we offer these tools:

Seal Installation Cone; you simply slide your replacement seals over the cone, then slide them over your existing swivel. No twisting and fumbling with new seals trying to get them over the swivel.

Seal Resizing Ring; after the replacement seal is in position use the ring to reshape and size the seal when in place.

For use with Swivel Item #:

15009, 15010, 24022, 24059, 24073, 24074, 24089

Seal Installation Cone T-PB12-Cone Item #11025





Seal Resizing Ring T-PB12-Ring Item #11028

For use with Swivel Item #:

23048, 23113, 23152



Seal Resizing Ring T-PB8-Ring

I-PB8-Ring Item #11022

Seal Installation Cone

T-PB8-Cone Item #11021

For use with Swivel Item #:

16050, 25061



Seal Resizing Ring T-PB16-Ring

Item #11030

Seal Installation Cone T-PB16-Cone

Switch Your Swivel!® 763-784-5531

CW2402

Item #11029



Super Swivels' Advantages

Simplified Connections:

- Super Swivels can connect directly to hose lines which would do away with adapters.
- Super Swivels reduce the complexity of hose lines for 90° connections.
- Less hose is required with Super Swivels live swivels reducing space needs.

Reduced Hose Twisting:

• Super Swivels live swivel action reduces risk of hose twisting and kinking even in 90° angel connections.

Less System Shock:

 The increased hose movement allowed by Super Swivels superior design reduces system rigidity and helps absorb some system impulses.

Reduce Maintenance & Downtime:

 Less hydraulic line congestion, hose kinking, shock damage and twisting means lower maintenance costs and less downtime.

Reduced Cost:

 Simplified hose configuration, less hose and adapters when combined with reduced repairs and downtime reduce the overall cost of hydraulics.



WARRANTY & LIMITATION OF LIABILITY

Super Swivels® products are warranted for a period of twelve (12) months from date of shipment from seller's plant to be free from defects in material and workmanship under correct use, normal operating conditions, and proper application.

CAR WASH / CORROSIVE MEDIA APPLICATIONS. SEALS WILL BE WARRANTED FOR SIX (6) MONTHS WHEN USED WITH FRESH, CLEAN, SOFT, FLUIDS WITH A ph BETWEEN 8-11.5. SEALS WILL BE WARRANTED FOR THREE (3) MONTHS WHEN USED WITH ANY RECLAIMED FLUIDS. MINIMUM FILTRATION REQUIREMENTS, 10 MICRONS. WARRANTY VOIDED IF SPECIFIED R.P.M. EXCEEDED.

Seller's obligation under this warranty shall be limited to the repair or exchange, at seller's option, F.O.B. seller's factory, of any Super Swivels® product or part which proves to be defective as provided herein. Seller reserves the right to either inspect the product at buyer's location or require it to be returned to the factory for inspection. The above warranty does not extend to goods damaged, or subjected to accident, abuse, or misuse after shipment from seller's factory, nor to goods altered or repaired by anyone other than authorized Super Swivels® representatives.

SELLER MAKES NO EXPRESS WARRANTIES OTHER THAN THOSE WHICH ARE SPECIFICALLY DESCRIBED HEREIN. Any description of the goods sold hereunder, including any references to buyer's specifications and any descriptions in catalogs, circulars and other written material published by Seller is for the sole purpose of identifying such goods and shall not create an express warranty that the goods shall conform to such description. Any sample or model is for illustrative purposes only and shall not create any express warranty that the goods shall conform to the sample or model. BUYER IS SOLELY RESPONSIBLE FOR DETERMINING THE SUITABILITY OF GOODS SOLD HEREUNDER FOR USE BY BUYER.

THE SUITABILITY OF GOODS SOLD HEREUNDER FOR USE BY BUYER. THIS WARRANTY IS EXPRESSLY IN LIEU OF ALL OTHER WARRANTIES EXPRESSED OR IMPLIED. THERE ARE NO IMPLIED WARRANTIES OF MERCHANTABILITY OR FITNESS FOR A PARTICULAR PURPOSE. THIS WARRANTY STATES SELLERS ENTIRE AND EXCLUSIVE LIABILITY AND BUYERS EXCLUSIVE REMEDY FOR ANY CLAIM FOR DAMAGES IN CONNECTION WITH THE SALE OF FURNISHINGS OF SUPER SWIVELS® PRODUCTS, THEIR DESIGN, SUITABILITY FOR USE, INSTALLATION OR OPERATION, OR FOR ANY CLAIMED DEFECTS HEREIN. SELLER WILL IN NO EVENT BE LIABLE FOR ANY INCIDENTAL OR CONSEQUENTIAL DAMAGES WHATSOEVER, NOR FOR ANY SUM IN EXCESS OF THE PRICE RECEIVED FOR THE GOODS FOR WHICH LIABILITY IS CLAIMED.

SUPER SWIVELS® ARE NOT DESIGNED FOR AND SHOULD NOT BE USED AS A STRUCTURAL OR LOAD BEARING COMPONENT. ALL DIMENSIONAL INFORMATION SUBJECT TO CHANGE WITHOUT NOTICE.

CAUTION:

ALL SUPER SWIVELS MUST HAVE A FLEXIBLE CONNECTOR AT ONE END.

WARRANTY IS VOID WITHOUT A FLEXIBLE CONNECTOR ON ONE END.



Inline & 90° Live Car Wash Swivels

- Available In Sizes From ¹/₂" Through 1"
- Rated To 5,000 P.S.I.
- Heat Treated
- Nickel Plated
- Rebuilding Kits Available
- Superior Quality Alloy Steel
- Side Load Resistant
- Full Flow Low Pressure Drop
- Burnished (Micro Smooth) Barrel Bores
- Stainless Steel Ball Bearings
- UHMW Piston Ring Seals



www.SuperSwivels.com

763-784-5531

Quality Products Made In The U.S.A., Patent No. 5547233
Super Swivels • 7917 Beech Street NE • Minneapolis, MN 55432-1762
Email: sales@superswivels.com • Fax: 763-784-7423